# BMJ Public Health

To cite: Cavallaro F, Gilbert R,

Van der Meulen J, et al.

Intensive home visiting for

adolescent mothers in the

Family Nurse Partnership

in England 2010-2019:

a population-based data

linkage cohort study using

propensity score matching.

Additional supplemental

material is published online only.

To view, please visit the journal online (https://doi.org/10.1136/

2024;2:e000514. doi:10.1136/

BMJ Public Health

bmjph-2023-000514

bmjph-2023-000514).

Received 22 August 2023

Accepted 7 February 2024

Check for updates

© Author(s) (or their

Published by BMJ.

IК

employer(s)) 2024. Re-use

<sup>1</sup>UCL Great Ormond Street

Institute of Child Health, London,

<sup>2</sup>London School of Hygiene &

Tropical Medicine, London, UK

<sup>3</sup>University of Kent, Kent, UK

<sup>4</sup>Tavistock and Portman NHS

Foundation Trust, London, UK

Institute of Child Health, UCL,

<sup>5</sup>UCL Great Ormond Street

permitted under CC BY.

## Intensive home visiting for adolescent mothers in the Family Nurse Partnership in England 2010–2019: a population-based data linkage cohort study using propensity score matching

Francesca Cavallaro,<sup>1</sup> Ruth Gilbert,<sup>1</sup> Jan Van der Meulen,<sup>2</sup> Sally Kendall,<sup>3</sup> Eilis Kennedy,<sup>4</sup> Katie Harron <sup>1</sup>/<sub>1</sub> <sup>5</sup>

#### ABSTRACT

**Background** We evaluated the effectiveness of the Family Nurse Partnership (FNP), an intensive home visiting programme aiming to improve birth outcomes, child health and development, and to promote economic selfsufficiency among teenage mothers.

**Methods** We created a linked cohort of >130 000 mothers aged 13–19 years with live births between April 2010 and March 2019, using administrative data from health (Hospital Episode Statistics), education and children's social care (National Pupil Database). Using propensity score matching, we compared indicators of child maltreatment, health and development outcomes, and maternal hospital utilisation and educational outcomes up to 7 years following birth for mothers who did or did not enrol in FNP.

**Results** We found no evidence of an association between FNP and indicators of child maltreatment, except for an increased rate of unplanned admissions for maltreatment/ injury-related diagnoses up to age 2 years for children born to FNP mothers (6.6% vs 5.7%, relative risk (RR) 1.15; 95% Cl 1.07, 1.24). There was weak evidence that children born to FNP mothers were more likely to achieve a good level of development at age 5 years (57.5% vs 55.4%, RR 1.05; 95% Cl 1.00, 1.09). FNP mothers were less likely to have a subsequent delivery within 18 months of the index birth (8.4% vs 9.3%, RR 0.92; 95% Cl 0.88, 0.97).

**Conclusion** Our study supports findings from previous evaluations of FNP showing no evidence of benefit for child maltreatment or health outcomes measured in administrative data. Bias by indication, and variation in the intervention and usual care, may have limited our ability to detect effects. Future evaluations should capture more information on maternal risk factors and additional outcomes relating to maternal/child well-being.

#### INTRODUCTION

Each year, approximately 3% of babies (~16000 in 2020) are born to mothers aged less than 20 years in England and Wales.<sup>1</sup>

#### WHAT IS ALREADY KNOWN ON THIS TOPIC

- ⇒ Most of the evidence of effectiveness of the Family Nurse Partnership (FNP) stems from three randomised trials of the Nurse-Family Partnership conducted in the USA, which evaluated a wide range of maternal and child outcomes, with up to 20 years of follow-up, which showed mixed but overall positive impacts on child health and development outcomes, and on some maternal outcomes.
- $\Rightarrow$  The Building Blocks trial of FNP in England (enrolling approximately 1600 expectant mothers in 2009–2010) showed no evidence of impact of FNP on most child outcomes, with the exception of some cognitive outcomes.

#### WHAT THIS STUDY ADDS

- ⇒ This population-based cohort study examined data for >30 000 mothers participating in the FNP in England over a 9-year period and is the largest evaluation of the FNP in the UK to date.
- ⇒ Our findings show little evidence of impact on indicators of child maltreatment, but some weak evidence of improvements in child development measures and reductions in rapid repeat pregnancies.
- ⇒ As we could only control for the maternal risk factors associated with enrolment in FNP recorded in administrative data, residual confounding could have limited our ability to detect beneficial effects of the programme.

#### HOW THIS STUDY MIGHT AFFECT RESEARCH, PRACTICE OR POLICY

⇒ More research is needed to understand which elements of intensive interventions are most effective, for whom and when, and to help inform decisions about whether it is better to commission highly intensive services for a small portion of the target population, or to extend and enhance universal services to better support all adolescent mothers.

BMJ

London, UK

**Correspondence to** 

k.harron@ucl.ac.uk

Professor Katie Harron;

Adolescent mothers are more likely to experience adversity, be less engaged with education and employment, and have rapid repeat pregnancies compared with older mothers.<sup>2–5</sup> For their children, young maternal age is associated with higher incidence of preterm birth and low birth weight,67 and a greater risk of child maltreatment and associated adverse long-term consequences including poorer physical health, social, emotional and cognitive outcomes.<sup>8–10</sup> These adverse maternal and child outcomes of adolescent pregnancy, associated with social adversity, disruption to education and employment, and child-rearing practices, are of major importance to public health research and the National Health Service (NHS).<sup>11 12</sup> Understanding how best to target services to the most vulnerable mothers is key to improving health for these mothers and their children.

Many intensive health services aiming to reduce maltreatment and/or inequalities between adolescent and older mothers have been trialled. While some metaanalyses have found positive effects across a range of child and parent outcomes including maltreatment, <sup>13–15</sup> others have found a more 'gloomy' picture,<sup>16</sup> in part due to the effectiveness of different components of these programmes for different outcomes.<sup>17 18</sup> One programme consistently recognised for its effects is the Family Nurse Partnership (FNP),<sup>19</sup> which is currently the only programme recommended within the UK government Healthy Child Programme, and which has been commissioned in >130 English Local Authorities since 2007. Mothers enrolled in the FNP receive up to 64 home visits by a dedicated family nurse, from early pregnancy until the child's second birthday. The FNP aims to improve birth outcomes, child health and development, and to promote economic self-sufficiency among young mothers.<sup>20</sup>

Most of the evidence of effectiveness of the FNP stems from three randomised trials of the Nurse-Family Partnership (NFP) conducted in the USA, which evaluated a wide range of maternal and child outcomes, with up to 20 years of follow-up. The three USA trials showed mixed but overall positive impacts on child health and development outcomes, and on some maternal outcomes. A more recent Netherlands randomised controlled trial (Voor-Zorg, enrolling in 2007-2009) also reported a reduction in child abuse/maltreatment reports by age 3 years in the FNP arm. These results contrast with a more recent trial of 5670 Medicaid-eligible nulliparous pregnant mothers recruited between 2016 and 2020 in South Carolina, which found no evidence of an effect on birth outcomes (preterm birth, low birth weight, small for gestational age and perinatal death), and the Building Blocks trial of FNP in England (enrolling approximately 1600 expectant mothers in 2009-2010), which showed no evidence of impact of FNP on most child outcomes, with the exception of some cognitive outcomes including maternally reported child cognitive and language development in the first 2 years of life, and a good level of development at school entry (a measure of school readiness at age 5 years).<sup>21</sup>

Historically, FNP has been delivered in a similar way in England as the NFP is delivered in the USA (although more flexibility has been introduced in recent years).<sup>22</sup> The licensing agreement stipulated that sites should follow a number of core model elements, so that the FNP could be replicated consistently, in order for the conditions upon which the previous evidence from the USA were based to be replicated. However, there are notable differences in eligibility criteria. Therefore, two potential explanations for different results in England compared with the USA are variation in usual care and in eligibility. First, the social safety net is likely to be stronger in England than in the USA, with better access to services for adolescent mothers not enrolled in FNP (including the minimum five mandated health visiting contacts, universal healthcare free at the point of care, services provided through free children's centres, etc), which may explain the lack of association for most outcomes in England. Second, the main eligibility criterion for enrolment in FNP in England is maternal age: adolescents who are aged up to 19 years at last menstrual period and who are first-time mothers are eligible for enrolment. In contrast, additional socioeconomic criteria such as unemployment, low educational level or low income are used in combination with maternal age in other countries. As a result, the population of young mothers enrolled in trials in other countries is a more selected and vulnerable group than in England, and may therefore stand to benefit more from the FNP (as evidenced by greater effectiveness in socioeconomically deprived groups demonstrated in the US trials).

Despite the results of the Building Blocks trial, there remains strong support for the programme locally.<sup>20 23–25</sup> Around one in four eligible mothers are enrolled in the FNP within Local Authorities that offer the programme; mothers who are not offered the FNP, or who decline, are offered usual care for adolescent mothers, which varies locally.<sup>26 27</sup> Generating evidence on which groups of mothers and their children benefit from the realworld implementation of the FNP in England is therefore needed to help inform targeting and commissioning of services, especially in the context of findings from the US trials which suggest that the youngest, most disadvantaged mothers are likely to benefit most from FNP.<sup>24</sup> This evidence is being called for by service providers who need to understand the value of interventions in the context of their target populations and local services, in order to inform commissioning and justify spending.<sup>28</sup> Furthermore, usual care available to adolescent mothers is likely to have declined between the Building Blocks trial study period and after the introduction of austerity measures in England-in particular, health visitor budgets have decreased since responsibility for commissioning of health visiting services shifted from the NHS to local government in England in 2015.<sup>29</sup>

Linkage of existing administrative records provides a cost-efficient means of evaluating services as they are implemented in the real world, overcoming some of the constraints of randomised trials.<sup>30</sup> Our populationbased study used longitudinal linked observational data between the health, education and social care sectors for all mothers enrolled in the FNP in England since 2010, to evaluate the effects of the intervention on outcomes of eligible mothers and their children up to age 7 years. We aimed to generate evidence on which groups of mothers and children benefit from the real-world implementation of FNP in England in order to inform the targeting and commissioning of services.

#### **METHODS**

#### Data sources and linkage

We used linked hospital records from Hospital Episode Statistics (HES), education and social care records from the National Pupil Database (NPD) and FNP programme data (from the FNP Information System) for mothers and their children.

HES is a data warehouse containing details of all hospital admissions (from 1997), outpatient appointments (from 2003), and Accident and Emergency (A&E) visits (from 2010) at NHS hospitals in England.<sup>31</sup> In addition to the birth record, we linked information from hospital admissions and A&E attendances for mother and child (including up to 5 years before delivery for the mother; see online supplemental figure 1).

NPD includes information on pupils attending state schools or children in contact with social care services in England. Data on assessments, attainment and progression at each Key Stage were extracted, alongside information on free school meals (FSM), special educational needs (SEN) provision, and absences and exclusions.<sup>32</sup> We also used information from the Early Years Census and Early Years Foundation Stage Profile (EYFSP). These data include whether the child achieved a good level of development at school entry (age 5 years; if children are at the expected level for the 12 early learning goals within the five areas of learning relating to: communication and language; personal, social and emotional development; physical development; literacy; and mathematics), which we used as a proxy for school readiness, as well as Key Stage 1 assessment data (formal teacher assessments at age 7 years).

Linkage between the FNP Information System and HES was conducted using deterministic linkage by NHS Digital (98.5% of FNP mothers were linked to an HES record); linkage with the NPD was conducted by the Department for Education using a matching algorithm requiring agreement (full or 'fuzzy') on names, date of birth and postcode (84.1% of mothers were linked to an NPD record). Our approach built on previous linkage of education and health records, and validated methods of linking hospital records for mothers and babies.<sup>33–35</sup>

#### **Study population**

Our study population included all first-time mothers aged 13–19 years at last menstrual period with live births

in England between 1 April 2010 and 31 March 2019 within the 136 of 152 Local Authorities in England that had an active FNP site between 2010 and 2019.<sup>36</sup> We identified mothers who had participated in the FNP from the FNP programme data. Our comparison group of eligible mothers included all other mothers in our study cohort; this includes eligible mothers who were not offered the FNP (as there are not enough places for all eligible mothers) and those who were offered a place but declined to enrol (we were not able to distinguish between these two groups).

#### **Outcomes**

We selected outcomes for the FNP evaluation based on the FNP logic model (table 1).<sup>37</sup> Derivation of these outcomes is described in detail in online supplemental tables 1–3.

#### Statistical analysis

We first described the outcomes of interest according to maternal risk factors and enrolment in the FNP. We then compared outcomes for mothers ever enrolled in FNP and their children, versus those never enrolled, using propensity score matching based on detailed information on maternal characteristics prior to 28 weeks of gestation (table 2 and online supplemental table 4). This approach assumes that in a set of individuals who have the same propensity score, the distribution of measured baseline covariates is similar between 'treated' and 'untreated' groups, that is, between mothers who did and did not enrol in FNP.<sup>38</sup>

To derive propensity scores, we constructed probit regression models with FNP participation as the outcome.<sup>38</sup> This provided a score reflecting the propensity for each mother in our cohort to have been enrolled in the FNP. Since we know that drivers of enrolment in the FNP vary by area, we used a multilevel structure to allow for clustering of mothers (level 1) within sites (level 2), allowing intercepts to vary for each site.<sup>39</sup> We included as predictors all available maternal characteristics associated with enrolment up to 28 weeks' gestation (at which point the vast majority of mothers have been enrolled; online supplemental table 4). For the propensity score development, model selection was informed by which predictors provided the greatest balance between FNP and non-FNP mothers in our matched cohort. We explored interactions with maternal age and by year of delivery, as we hypothesised that predictors of enrolment might vary according to these characteristics. We considered using a missingness pattern information approach to handle missing data on maternal predictors of enrolment within the propensity score model (eg, ethnicity and educational/social care predictors for the mothers who could not be linked to NPD).40 However, we found that explicitly modelling the missing data categories (ie, 'unknown' ethnicity and 'not linked to NPD') provided greater balance between groups.

| Domains                                | Outcomes   | Years after birth | HES    | NPD*   |
|--|--|-------------------|--------|--------|
| Child outcomes                         | s (up to age 7)  |                   |        |        |
| Indicators<br>of child<br>maltreatment | Unplanned hospital admissions for any injury or maltreatment-related diagnosis†  | 0–7               | 1      |        |
|  | Discharge to social services at birth  | 0                 | 1      |        |
|  | Child looked after (CLA)‡  | 4/5–7             |        | 1      |
|  | Child in need (CiN) status‡  | 4/5–7             |        | 1      |
|  | Child protection plan (CPP)‡   | 4/5–7             |        | 1      |
| Healthcare use                         | Unplanned hospital admissions (any diagnoses)  | 0–7               | 1      |        |
|  | A&E visits (any diagnoses)   | 0–7               | 1      |        |
|  | Referral to outpatient departments (uptake and non-attendance)   | 0–7               | 1      |        |
| Education                              | School readiness measured by a good level of development in EYFSP at school entry (reception) <sup>58</sup>  | 5                 |        | 1      |
|  | Achieved expected levels at Key Stage 1 assessment (formal teacher assessment at age 7)  | 7                 |        | 1      |
|  | Special educational needs provision  | 5–7               |        | 1      |
|  | Free school meals (eligible, applies for and receives)   | 5–7               |        | 1      |
|  | Persistent absence (absent for ≥10% possible sessions)   | 5–7               |        | 1      |
| Maternal outco                         | mes (up to 7 years following delivery)   |                   |        |        |
| Maternal<br>adversity                  | A&E attendances (any diagnoses)<br>Unplanned hospital admissions (any diagnoses, and for violence, self-<br>harm, or drug/alcohol abuse) <sup>59</sup> | 0–7<br>0–7        | 5<br>5 |        |
| Reproductive outcomes                  | Subsequent deliveries within 18 months of index birth  | 0–2               | 1      |        |
| Education                              | Key Stage 4 assessment§ (5 A*–Cs at GCSE or equivalent)<br>School attendance after birth¶  | 0–2<br>0–2        |        | √<br>√ |

\*Including the School Census, CiN Census and CLA Databases.

†See online supplemental table 2.

‡As the unique identifier for linking education and social care data is usually assigned at school entry, social care data for children only involved with social care prior to school entry cannot be linked. Therefore, we only examined CiN, CPP and CLA after school starting age (4/5 years). Thresholds for CiN status vary across the country: only assessments that have been 'accepted' are recorded within the data. The CiN data exclude some disabled children (those who are not receiving services from Local Authorities), and children who are receiving support from Local Authorities through early help services. We did not have the primary need code in our data and some children referred to social care services will be referred for reasons other than child maltreatment (eg, child disability).

\$Among mothers who were aged <16 years at the start of the academic year in which they reached 20 weeks of pregnancy: GCSE is a formal academic qualification assessed at age 16 years.

¶Among mothers who were aged <15 years at the start of the academic year in which they reached 20 weeks of pregnancy. A&E, Accident and Emergency; EYFSP, Early Years Foundation Stage Profile; GCSE, General Certificate of Secondary Education; HES, Hospital Episode Statistics; NPD, National Pupil Database.

We matched mothers enrolled in the FNP to mothers who were not enrolled, but who gave birth within the same FNP site area, on the basis of similar propensity scores (one-to-one matching without replacement, calliper width=0.01). We checked the balance between groups using standardised differences (effect sizes of 0.2, 0.5 and 0.8 are considered to be small, medium and large effect sizes, respectively).<sup>41</sup> Where mothers had given birth to multiple babies, we randomly selected one child per mother to analyse: this allowed us to keep balanced numbers in each group.

The effect of FNP was estimated by evaluating outcomes for mothers who received the intervention (ie, who were

enrolled in FNP) compared with the outcomes the same mothers would have experienced had they not received the intervention (in causal language, the average effect of the treatment on the treated). This effect was estimated as the difference in outcomes between matched groups. To estimate this difference, we calculated relative risks (RRs) with 95% CIs, based on generalised linear models. We used a doubly robust approach, meaning that we additionally adjusted for maternal risk factors (online supplemental table 4) within the propensity matched cohort. Model selection was based on Akaike information criterion. RRs presented are therefore adjusted RRs. All statistical analyses were conducted in Stata V.17.

|   | All mothers   |             | Mothers enrolled in<br>FNP |      | Mothers never<br>enrolled in FNP |      |
|---|---------------|-------------|----------------------------|------|----------------------------------|------|
|   | N             | %           | N                          | %    | N                                | %    |
| Total   | 130415        | 100         | 31 260                     | 100  | 99150                            | 100  |
| Maternal age at delivery (years)  |               |             |                            |      |                                  |      |
| 13–15   | 2685          | 2.1         | 1450                       | 4.6  | 1235                             | 1.2  |
| 16–17   | 26065         | 20.0        | 10370                      | 33.2 | 15690                            | 15.8 |
| 18–19   | 72465         | 55.6        | 15805                      | 50.6 | 56660                            | 57.1 |
| 20*   | 29205         | 22.4        | 3635                       | 11.6 | 25565                            | 25.8 |
| Ethnicity   |               |             |                            |      |                                  |      |
| White   | 109820        | 84.2        | 26330                      | 84.2 | 83 485                           | 84.2 |
| South Asian   | 3695          | 2.8         | 670                        | 2.1  | 3030                             | 3.1  |
| Black   |               | 3.6         | 1470                       | 4.7  | 3180                             | 3.2  |
| Mixed/other   | 6840          | 5.2         | 1685                       | 5.4  | 5155                             | 5.2  |
| Unknown   | 5410          | 4.1         | 1110                       | 3.5  | 4300                             | 4.3  |
| Area-level deprivation (quintile of IMD)  |               |             |                            |      |                                  |      |
| Least deprived  | 6810          | 5.2         | 1445                       | 4.6  | 5360                             | 5.4  |
| 2   | 10410         | 8.0         | 2305                       | 7.4  | 8105                             | 8.2  |
| 3   | 17855         | 13.7        | 4115                       | 13.2 | 13735                            | 13.9 |
| 4   | 32 550        | 25          | 7890                       | 25.2 | 24660                            | 24.9 |
| Most deprived   | 62630         | 48          | 15340                      | 49.1 | 47290                            | 47.7 |
| Unknown   | 160           | 0.1         | _                          | _    | _                                | _    |
| History of admissions/attendances with diagnoses within 2 years p                                   | rior to 20 we | eks of preg | nancy                      |      |                                  |      |
| Adversity (violence, self harm, substance misuse)   | 5475          | 4.2         | 2295                       | 7.3  | 3185                             | 3.2  |
| Mental health (excluding self-harm/substance misuse)  | 3340          | 2.6         | 1400                       | 4.5  | 1935                             | 2.0  |
| Repeat A&E attendances (≥4)   | 21 105        | 16.2        | 6860                       | 21.9 | 14245                            | 14.4 |
| Total linked to NPD (social care and education risk factors before 20 weeks of pregnancy available) | 109360        | 83.9        | 28145                      | 90.0 | 81210                            | 81.9 |
| Ever excluded, in pupil referral unit or alternative provision                                      | 32945         | 25.3        | 10560                      | 33.8 | 22390                            | 22.6 |
| Ever recorded as persistently absent in a term  | 40600         | 31.1        | 15090                      | 48.3 | 25510                            | 25.7 |
| Ever in care  | 6955          | 5.3         | 3235                       | 10.3 | 3720                             | 3.8  |
| Ever had recorded child protection plan   | 3885          | 3.0         | 1990                       | 6.4  | 1895                             | 1.9  |
| Educational attainment (GCSE)†  | 100270        | 76.9        | 23785                      | 76.1 | 76485                            | 77.1 |
| Achieved 5 A*–C GCSEs including English/Maths   | 19920         | 18.4        | 3975                       | 14.2 | 15945                            | 19.8 |
| Total linked to Key Stage 2 data  | 104375        | 80.0        | 27010                      | 86.4 | 77360                            | 78.0 |
| Achieved expected level at Key Stage 2 (Maths)  | 56930         | 43.7        | 14175                      | 45.3 | 42755                            | 43.1 |
| Total linked to NPD Census (FSM, SEN available)   | 108365        | 83.1        | 27995                      | 89.6 | 80365                            | 81.1 |
| Ever recorded as having SEN provision   | 56475         | 43.3        | 17 150                     | 54.9 | 39325                            | 39.7 |
| Ever recorded as having FSM   | 61315         | 47.0        | 18525                      | 59.3 | 42795                            | 43.2 |

Numbers have been rounded to the nearest 5 and cell sizes <10 have been supressed, in accordance with NHS Digital's and DfE's statistical disclosure rules for subnational analyses.

\*Only including mothers aged 19 years at last menstrual period.

†Among mothers who were aged ≥16 years at the start of the academic year in which they reached 20 weeks of pregnancy.

A&E, Accident and Emergency; DfE, Department for Education; FNP, Family Nurse Partnership; FSM, free school meals; IMD, Index of Multiple Deprivation; NHS, National Health Service; NPD, National Pupil Database; SEN, special educational needs.

#### Subgroup analyses

Interactions were used to investigate effect modification for selected outcomes according to maternal age, arealevel deprivation, ethnicity, maternal history of adversity and mental health conditions, and maternal history of social care, based on previous evidence suggesting the youngest and most disadvantaged mothers are most likely to benefit from the FNP. We also explored interactions by year of delivery and region. We then presented RRs for each stratum of maternal exposure. Outcomes selected

#### **BMJ Public Health**

for evaluation were those with sufficient numbers to be analysed in subgroups: child unplanned admissions for maltreatment or injury up to age 2 years, a good level of development at age 5 years (school readiness), maternal unplanned admissions for any diagnosis in the 2 years following birth and subsequent births within 18 months. We did not attempt to create one high-risk group of mothers due to diminishing numbers (for example, only 85 mothers aged 13–15 years in our cohort were living in the most deprived areas).

#### **Changes from protocol**

We were unable to evaluate mortality in this study due to large discrepancies between recording of deaths in the different data sources. We included some additional outcomes (FSM and child protection plans in the child) that were not described in the original protocol.<sup>36</sup> After discussions with NFP professionals, we also evaluated duration of stay and the number of overnight and short stay (<1 day) admissions.

#### Patient and public involvement

In the process of designing our study, we engaged with two groups of mothers (some who had participated in FNP, some who had not). We discussed the use of administrative data for research, linkage of health and education data without explicit consent, and the use of these data specifically for evaluating the FNP. Participants strongly agreed with sharing their data so that services could be improved and future mothers could benefit, and wanted to know how their data had been used to benefit others. Mothers were strongly supportive of taking into account maternal education and area, and wider family support for the FNP, in order to understand whether the programme worked.<sup>42</sup> Our Study Steering Committee included a former adolescent mother, who was consulted throughout the study period.

#### RESULTS

#### **Study population**

Our study cohort included 130415 mothers. Of these, 31260 (24%) were enrolled in FNP and 99150 (76%) were never enrolled in FNP (table 2). Linkage to the NPD was successful for 109 635 (84.1%) of mothers. There were 110555 mothers with 2 years of follow-up and 27250 with 7 years of follow-up.

Mothers enrolled in FNP were younger, and more likely to be admitted to hospital for adversity-related diagnoses or to attend A&E in the 2 years prior to 20 weeks of pregnancy (table 2). FNP mothers were also more likely to have been in care or have a child protection plan, more likely to be recorded as having SEN provision, FSM and be in the most deprived quintile according to Income Deprivation Affecting Children Index, more likely to have been excluded or be persistently absent, and less likely to achieve 5 A\*–Cs at General Certificate of Secondary Education. Unadjusted comparisons of outcomes according to enrolment in FNP are presented in online supplemental tables 5–9.

#### Propensity score-matched cohort

FNP mothers tended to have higher propensity scores (median=0.39) than non-FNP mothers (median=0.31), meaning that these mothers had more risk factors for enrolment than those not enrolled. However, there was a good overlap of propensity scores between groups (online supplemental figure 2): we were able to include 94.9% of mothers in the matched analysis for births between April 2010 and 2019 and 95.7% of mothers in the cohort with 2 years of follow-up, and 99.9% of mothers in the cohort with 7 years of follow-up. There were no large imbalances between matched groups (all standardised differences <0.1; online supplemental figure 3).

#### Indicators of child maltreatment

There was an increased risk of unplanned admissions for maltreatment/injury-related diagnoses in the 2 years following birth among children of mothers who were enrolled in the FNP compared with those who were not, in the matched cohort (figure 1 and online supplemental table 10). There was weak evidence that FNP was associated with an increased risk of a hospital record indicating discharge to social services at birth (RR 1.23; 95% CI 1.00, 1.51), and a decreased risk of a child protection plan up to 7 years after birth (RR 0.84; 95% CI 0.71, 1.00). The median length of stay for children admitted to hospital for maltreatment/injury-related diagnoses was the same in both groups (1 day; IQR 0.5–1, where 0.5 days indicates an admission and discharge on the same day; online supplemental table 12).

#### Child health, developmental and educational outcomes

There was an increased risk of low birth weight among mothers who were enrolled in the FNP versus those who were not (figure 2 and online supplemental table 11). There was also an increased risk of unplanned admission for any diagnoses (in the 2 years following birth) and for A&E attendances (in the 2 and 7 years following birth).

There was weak evidence that children born to FNP mothers were more likely to achieve a good level of development (school readiness) at age 5 years (RR 1.05; 95% CI 1.00, 1.09) than those born to mothers who were not enrolled (online supplemental table 12). Children in the FNP arm were also more likely to be recorded as having FSM.

#### Maternal outcomes

Mothers who enrolled in the FNP were more likely to have unplanned admissions for adversity-related diagnoses, mental health conditions or any diagnoses, and A&E attendances in the 2 and 7 years following birth, compared with those who were not enrolled (figure 3 and online supplemental table 14). However, these mothers were less likely to have a repeat birth within 18 months of the index birth (RR 0.92; 95% CI 0.88, 0.97).



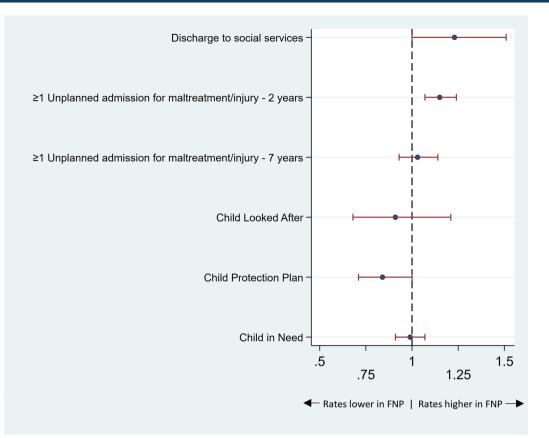


Figure 1 Indicators of child maltreatment: adjusted relative risks\* and 95% CIs comparing outcomes for mothers enrolled in the FNP versus mothers who were not enrolled, for mothers aged 13–19 years and giving birth in an area in which FNP was offered at the time of pregnancy, in the propensity-matched cohort. \*Relative risks are adjusted for all maternal characteristics prior to enrolment in table 2. FNP, Family Nurse Partnership.

#### Subgroup analyses

There were no statistically significant interactions between enrolment in FNP and maternal age, ethnicity, area-level deprivation, maternal contact with social care services, child sex or year of delivery (online supplemental figures 4–7).

#### DISCUSSION

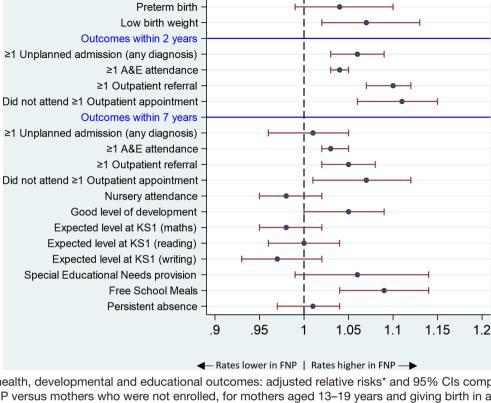
Our population-based study of the FNP in England supports previous evidence showing no benefit of the FNP on child maltreatment outcomes, and adds to the broader literature on the effectiveness of home visiting programmes for reducing maltreatment. We observed a small increase in the number of children achieving a good level of development (school readiness) at age 5 vears associated with enrolment in the FNP, supporting similar findings from the Building Blocks 2:6 trial, and fewer maternally reported developmental concerns at age 2 years in the FNP arm of the original Building Blocks trial.<sup>21 23</sup> We also observed a reduction in the number of subsequent deliveries within 18 months for mothers enrolled in FNP. Birth spacing of more than 18 months is key for promoting maternal education and engagement in the workforce, and preventing harm to the mother and child, and we show that it may be possible for the programme to influence birth spacing and therefore the

maternal life course.<sup>43 44</sup> However, this result should be interpreted cautiously as we could not measure abortions or miscarriages, and we do not know how many mothers in each group became pregnant but chose, or were unable, to continue their pregnancy.

A major strength of our study was the large sample size resulting from the use of a population-based cohort of all first-time adolescent mothers giving birth in English NHS hospitals between 2010 and 2019. Linking 99% of FNP mothers to HES gave us a highly generalisable cohort of FNP mothers. Another strength was our use of objective measures of indicators of maltreatment and child development. We also spent a significant amount of time talking to FNP teams, including observing a home visit, in order to understand the perspectives of family nurses and the mothers and families they represent. This enhanced our ability to interpret the results we observed in the data.

There are a number of challenges inherent to evaluations using administrative data, and findings in this report should be interpreted in the context of three main limitations.<sup>45</sup>

First, although we carefully designed and assessed the propensity score analysis strategy, our approach is subject to the assumption that conditional on the propensity score, the distribution of characteristics between



**Figure 2** Child health, developmental and educational outcomes: adjusted relative risks\* and 95% CIs comparing mothers enrolled in the FNP versus mothers who were not enrolled, for mothers aged 13–19 years and giving birth in an area in which FNP was offered at the time of pregnancy, in the propensity-matched cohort. \*Relative risks are adjusted for all maternal characteristics prior to enrolment in table 2. A&E, Accident and Emergency; FNP, Family Nurse Partnership; KS, Key Stage.

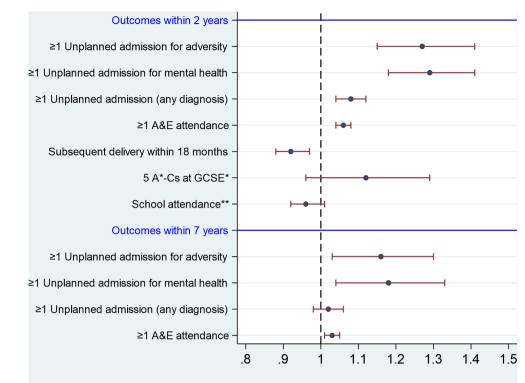
**Birth outcomes** 

groups was balanced. However, there may be residual confounding as we could only control for the fairly crude maternal risk factors associated with enrolment in FNP that are captured in administrative data. We know that mothers enrolled in the FNP had more risk factors for adverse outcomes than those who were not enrolled (table 2). Although propensity score matching has a number of limitations, it can help most where there are high levels of imbalance as in this setting.<sup>46</sup> However, even after matching, the increased rates of low birthweight babies, babies discharged to social services and of maternal unplanned admissions post-pregnancy for adversity and mental health-related diagnoses that we observed in the FNP group indicate that there may be residual confounding and bias by indication. Additional information on other important characteristics including less severe mental health conditions, family support and risk of unstable housing would have improved our ability to overcome this confounding. Given we know that mothers enrolled in FNP had more indicators of vulnerability at enrolment than the comparison group, such residual confounding could have limited our ability to detect beneficial effects of the programme. The weak evidence for small improvements in school readiness as measured by a good level of development in the EYFSP and reductions in the number of rapid repeat pregnancies may therefore reflect larger positive effects of the programme. However, these outcomes should still be

considered in the context of being the only 'positive' effects among the many outcomes that were evaluated and the statistical power provided by such a large sample size. These challenges are relevant to other studies aiming to use administrative data to evaluate public health interventions.<sup>45</sup>

Second, outcomes captured in administrative data can be difficult to interpret. For example, the increased rates of unplanned admissions and A&E attendances in the mother and child associated with FNP may be viewed as contradictory to the aims of improving child health, but may actually reflect appropriate care seeking as a result of advice and support from family nurses. The increase in unplanned admissions in the FNP group was mostly driven by short stay admissions (online supplemental table 12), indicating that mothers could have been seeking help for relatively minor conditions. In addition, babies born to mothers enrolled in the FNP were more likely to be born preterm and with low birth weight: these are health conditions which are influenced by pre-conception health, and babies with these conditions would be expected to have appropriately increased rates of hospital contacts throughout childhood. Increased rates of admissions in the mother could also be interpreted as demonstrating that family nurses can have a long-term effect on maternal healthcare-seeking behaviours. Family nurses work with mothers to explore the trauma that many of them have experienced in the





← Rates lower in FNP | Rates higher in FNP →

**Figure 3** Maternal outcomes: adjusted relative risks and 95% CIs comparing outcomes for mothers enrolled in the FNP versus mothers who were not enrolled, for mothers aged 13–19 years and giving birth in an area in which FNP was offered at the time of pregnancy, in the propensity-matched cohort. ARelative risks are adjusted for all maternal characteristics prior to enrolment in table 2. \*Among mothers who were aged <16 years at the start of the academic year in which they reached 20 weeks' gestation. \*\*Among mothers who were aged <15 years at the start of the academic year in which they reached 20 weeks' gestation. A&E, Accident and Emergency; FNP, Family Nurse Partnership; GCSE, General Certificate of Secondary Education.

past and to become more insightful about their own needs. Cuts to mental health services have made making appropriate referrals difficult, which may lead to mothers presenting in A&E. However, we could only measure the most severe problems, as we only identified cases that resulted in a hospital admission record. We did not have data on primary care, which could have provided more information on outcomes that were not severe enough to result in a hospital admission.

Our finding of weak evidence of a reduction in the number of child protection plans associated with FNP (and similar directions of non-significant associations for child in need (CiN) and child looked after (CLA)) reinforces the complexity of understanding the mechanisms underlying these outcomes. Others have argued that given the ethical, clinical and legal mandate that family nurses have to ensure that children are protected through linkages with appropriate services, increased rates of social care contacts might well be expected in mothers enrolled in the FNP, reflecting earlier and more comprehensive surveillance.<sup>47 48</sup> Family nurses are in a unique position to identify early problems and to start processes for safeguarding, which may explain the increased rates of discharge to social services at birth. However, we measured CiN and CLA in school-age children, who would not have still been seen by the family

nurse and who would therefore be less likely to have been affected by surveillance bias.

Third, FNP might have positive effects on a range of other outcomes that are not captured in administrative data. This study was not able to identify effects on changes in self-reported parental mental health, sense of self, wellbeing, confidence, behaviour and parent–child engagement and interaction, including for fathers. Nuances in behaviour change are difficult to measure: for example, a mother may not give up smoking completely, but may change how she smokes, by not smoking in the home and not allowing others to smoke in the home. Further work is also needed to understand how differing dose or intensity of the programme might be related to maternal characteristics and to outcomes.

Existing qualitative work demonstrates overwhelming support for the programme from mothers who have been enrolled, and from family nurses who can see the changes and impact that the intensive service has provided for the families they have worked with.<sup>49 50</sup> However, there is a lack of conclusive systematic evidence supporting interventions for preventing child maltreatment more generally.<sup>16 51–53</sup> Expecting to detect effects of home visiting that starts in pregnancy on birth outcomes and on relatively insensitive child development measures may also be unreasonable in the context of the social disadvantage,

9

#### **BMJ Public Health**

discrimination and other challenges that adolescent mothers face before, during and after pregnancy.<sup>54</sup> Indeed, a recent trial of 5670 Medicaid-eligible nulliparous pregnant mothers recruited between 2016 and 2020 in South Carolina found no evidence of an effect on birth outcomes (preterm birth, low birth weight, small for gestational age and perinatal death).<sup>55</sup> Strategies to address the root causes of social disadvantage experienced by young mothers are therefore also needed.

Despite reductions in adolescent pregnancies over recent decades, there remains a significant population of young and vulnerable mothers in England who need intensive support. Currently, the majority of these mothers are not receiving support from FNP, as it is not offered in all areas, and only offered to around one in four mothers in areas in which it is commissioned.<sup>26</sup> There is strong support for FNP locally, and FNP practitioners report that mothers participating in the programme develop more reflective parenting and awareness of their child's needs. Without better evidence, removing support for young mothers could be harmful, especially in the context of increasing social disadvantage and widespread health visitor shortages that are already putting pressure on other services.<sup>56</sup> More research is needed to understand which elements of intensive interventions are most effective, for whom and when, and whether it is better to commission highly intensive services for a small portion of the target population, or to extend and enhance universal services to better support all adolescent mothers.<sup>18 57</sup>

Acknowledgements We would like to thank members of our advisory group from the Building Blocks trial team (Mike Robling, Rebecca Cannings-John and Fiona Lugg-Widger) for their advice on the design and interpretation of this study. Mike Robling, Rebecca Cannings-John and Fiona Lugg-Widger contributed to the discussion of potential biases relating to the study. We would also like to thank Linda Wijlaars for her help requesting and extracting the data, and Emma Howarth for her input to the protocol. We would like to thank members of our Study Steering Committee (Jane Barlow, Lorna Fraser, Emily Petherick, Marni Brownell, Loretta McGurry and Romy Labrosse) for their helpful input, advice and suggestions throughout the course of the study. We would also like to thank the FNP National Unit for their help in establishing the linked dataset and in interpreting the results, including Lynne Reed, Alisa Swarbrick, Andreea Calin, Sarah Tyndall and Alex Stevenson. We would also like to thank the FNP nurses and clinical leads who provided valuable insight into the results and the discussion, including Cheryl Beirne, Alison Goodall, Amanda Malthouse, Nicole Hobson and Christine Anderson. We would also like to thank Cheryll Adams and Alison Morton from the Institute of Health Visiting for their input. We would like to thank Sue Hillsden from the FNP National Unit for her help identifying catchment areas and activity dates for FNP sites. We thank Nicole Hobson from the FNP National Unit, as well as Debbie Bougard, Karen Arkle, Caroline Scott, Mel Green, Lydia Ottavio, Catherine Dent, Charde Thompson, Anna Parry and Kristin Vreugdenhil from FNP teams for their help with understanding referral processes and sharing aggregate enrolment data from their sites. We would like to thank Jenny Woodman, Matt Jay, Anne McKay and Pip O'Byrne for their extremely valuable contributions to our interpretation of results and discussion within the report. We would also like to thank the UCL Great Ormond Street Institute of Child Health Statistics Group for their helpful advice on developing the propensity score matching approach.

**Contributors** FC was responsible for initial data management. KH performed the analysis and wrote the first draft of the manuscript. KH, RG and JvdM developed the research idea. EK, SK and KH additionally contributed to developing the study protocol. KH is the guarantor of this work. All authors contributed to the interpretation of results and writing of the manuscript.

**Funding** This study was supported by funding from NIHR Health Services Delivery & Research (17/99/19), and the authors were in part supported by the NIHR through the Great Ormond Street Hospital Biomedical Research Centre and the NIHR Children and Families Policy Research Unit and Senior Investigator award for RG.

Competing interests None declared.

**Patient and public involvement** Patients and/or the public were involved in the design, or conduct, or reporting, or dissemination plans of this research. Refer to the Methods section for further details.

Patient consent for publication Not applicable.

**Ethics approval** This study involves human participants and support for this study has been obtained from Nottingham Research Ethics Committee (ref: 18/EM/0014). The analysis is based on anonymised data for which consent was not required. Approval was obtained from the Confidentiality Advisory Group (ref: 18/CAG/0013) for the linkage of data.

Provenance and peer review Not commissioned; externally peer reviewed.

**Data availability statement** Data may be obtained from a third party and are not publicly available. We are unable to share the individual data used for this study. HES and FNP data can be requested through NHS England and NPD can be requested through the Department for Education.

**Supplemental material** This content has been supplied by the author(s). It has not been vetted by BMJ Publishing Group Limited (BMJ) and may not have been peer-reviewed. Any opinions or recommendations discussed are solely those of the author(s) and are not endorsed by BMJ. BMJ disclaims all liability and responsibility arising from any reliance placed on the content. Where the content includes any translated material, BMJ does not warrant the accuracy and reliability of the translations (including but not limited to local regulations, clinical guidelines, terminology, drug names and drug dosages), and is not responsible for any error and/or omissions arising from translation and adaptation or otherwise.

**Open access** This is an open access article distributed in accordance with the Creative Commons Attribution 4.0 Unported (CC BY 4.0) license, which permits others to copy, redistribute, remix, transform and build upon this work for any purpose, provided the original work is properly cited, a link to the licence is given, and indication of whether changes were made. See: https://creativecommons.org/ licenses/by/4.0/.

#### ORCID iD

Katie Harron http://orcid.org/0000-0002-3418-2856

#### REFERENCES

- 1 ONS. Birth characteristics 2019. office for National Statistics. 2022. Available: https://www.ons.gov.uk/peoplepopulationandcommunity/ birthsdeathsandmarriages/livebirths/datasets/birthcharacteristics inenglandandwales [Accessed 5 Oct 2022].
- 2 Crawford C, Cribb J, Kelly E. Teenage pregnancy in England 2013. 2019. Available: https://ifs.org.uk/publications/teenage-pregnancyengland [Accessed 5 Jan 2023].
- 3 Wellings K, Palmer MJ, Geary RS, et al. Changes in conceptions in women younger than 18 years and the circumstances of young mothers in England in 2000–12: an observational study. *Lancet* 2016;388:586–95.
- 4 Bellis MA, Hughes K, Leckenby N, et al. National household survey of adverse childhood experiences and their relationship with resilience to health-harming behaviors in England. BMC Med 2014;12:72.
- 5 Rigsby DC, Macones GA, Driscoll DA. Risk factors for rapid repeat pregnancy among adolescent mothers: A review of the literature. *J Pediatr Adolesc Gynecol* 1998;11:115–26.
- 6 Restrepo-Méndez MC, Lawlor DA, Horta BL, et al. The Association of maternal age with birthweight and gestational age: A cross-cohort comparison. Paediatr Perinat Epidemiol 2015;29:31–40.
- 7 Cunnington AJ. What's so bad about teenage pregnancy *J Fam Plann Reprod Health Care* 2001;27:36–41.
- Stier DM, Leventhal JM, Berg AT, et al. Are children born to young mothers at increased risk of Maltreatment *Pediatrics* 1993;91:642–8.
- 9 Gonzalez A, MacMillan HL. Preventing child Maltreatment: an evidence-based update. *J Postgrad Med* 2008;54:280–6.
- 10 Jutte DP, Roos NP, Brownell MD, et al. The ripples of adolescent motherhood: social, educational, and medical outcomes for children of teen and prior teen mothers. Acad Pediatr 2010;10:293–301.

### **BMJ Public Health**

BMJ Public Health: first published as 10.1136/bmjph-2023-000514 on 28 February 2024. Downloaded from https://bmjpublichealth.bmj.com on 6 March 2024 by guest. Protected by copyright

- 11 Wiggins M, Oakley A, Sawtell M, et al. Teenage Parenthood and social exclusion: a multi-method study - summary report of findings. London: Social Science Research Unit, Institute of Education 2005; 2019. Available: https://discovery.ucl.ac.uk/id/ eprint/10003007/1/Wiggins2005TeenageParenthood.pdf [Accessed 5 Oct 2022].
- 12 Lawlor D, Shaw M, Johns S. Teenage pregnancy is not a public health problem. *BMJ* 2001;323:1428–9.
- 13 Sweet MA, Appelbaum MI. Is home visiting an effective strategy? A meta-analytic review of home visiting programs for families with young children. *Child Dev* 2004;75:1435–56.
- 14 Kim H, Song EJ, Windsor L. Evidence-based home visiting provisions and child Maltreatment report rates: County-level analysis of US National data from 2016 to 2018. *Child Maltreat* 2024;29:176–89.
- 15 Avellar SA, Supplee LH. Effectiveness of home visiting in improving child health and reducing child Maltreatment. *Pediatrics* 2013;132 Suppl 2:S90–9.
- 16 Euser S, Alink LR, Stoltenborgh M, et al. A gloomy picture: a meta-analysis of randomized controlled trials reveals disappointing effectiveness of programs aiming at preventing child Maltreatment. BMC Public Health 2015;15:1068.
- 17 Casillas KL, Fauchier A, Derkash BT, et al. Implementation of evidence-based home visiting programs aimed at reducing child Maltreatment: A meta-analytic review. *Child Abuse Negl* 2016;53:64–80.
- 18 Gubbels J, van der Put CE, Stams G-JJM, et al. Components associated with the effect of home visiting programs on child Maltreatment: A meta-analytic review. *Child Abuse Negl* 2021;114:104981.
- 19 Macmillan HL, Wathen CN, Barlow J, et al. Interventions to prevent child Maltreatment and associated impairment. *Lancet* 2009;373:250–66.
- 20 Olds DL, Hill PL, O'Brien R, *et al.* Taking preventive intervention to scale: the nurse-family partnership. *Cognitive and Behavioral Practice* 2003;10:278–90.
- 21 Robling M, Lugg-Widger F, Cannings-John R, et al. The family nurse partnership to reduce Maltreatment and improve child health and development in young children: the BB:2–6 routine data-linkage follow-up to earlier RCT. *Public Health Res* 2021;9:1–160.
- 22 Dartington Service Design Lab. Family nurse partnership national unit. FNP ADAPT: using evidence, pragmatism and collaboration to change the FNP programme in England 2020. Available: https:// www.fnp.nhs.uk/media/1359/fnp\_adapt\_report\_web.pdf [Accessed 18 Aug 2022].
- 23 Robling M, Bekkers M-J, Bell K, et al. Effectiveness of a nurse-led intensive home-visitation programme for first-time teenage mothers (building blocks): a pragmatic randomised controlled trial. Lancet 2016;387:146–55.
- 24 Olds D. Building evidence to improve maternal and child health. *Lancet* 2016;387:105–7.
- 25 Barlow J, Barnes J, Sylva K, et al. Questioning the outcome of the building blocks trial. Lancet 2016;387:1615–6.
- 26 Cavallaro FL, Gilbert R, Wijlaars LP, et al. Characteristics of Enrolment in an intensive home-visiting programme among eligible first-time adolescent mothers in England: a linked administrative data cohort study. J Epidemiol Community Health 2022;76:991–8.
- 27 Robling M, Cannings-John R, Channon S, et al. What is usual care for teenagers expecting their first child in England? A process evaluation using key informant mapping and participant survey as part of the building blocks randomised controlled trial of specialist home visiting. *BMJ Open* 2018;8:e020152.
- 28 Booth CM, Tannock IF. Randomised controlled trials and populationbased observational research: partners in the evolution of medical evidence. *Br J Cancer* 2014;110:551–5.
- 29 Bryar RM, Cowley DSA, Adams CM, *et al*. Health visiting in primary care in England: a crisis waiting to happen *Br J Gen Pract* 2017;67:102–3.
- 30 Kennedy-Martin T, Curtis S, Faries D, *et al.* A literature review on the Representativeness of randomized controlled trial samples and implications for the external validity of trial results. *Trials* 2015;16:495.
- 31 Herbert A, Wijlaars L, Zylbersztejn A, et al. Data resource profile: hospital episode Statistics admitted patient care (HES APC). Int J Epidemiol 2017;46:1093–1093i.
- 32 Mc Grath-Lone L, Harron K, Dearden L, et al. Data resource profile: children looked after return (CLA). Int J Epidemiol 2016;45:716–717f.
- 33 Harron K, Gilbert R, Cromwell D, et al. Linking data for mothers and babies in de-identified electronic health data. PLoS One 2016;11:e0164667.

- 34 Harron KL, Doidge JC, Knight HE, et al. A guide to evaluating linkage quality for the analysis of linked data. Int J Epidemiol 2017;46:1699–710.
- 35 Libuy N, Harron K, Gilbert R, et al. Linking education and hospital data in England: linkage process and quality. *IJPDS* 2021;6.
- 36 Cavallaro FL, Gilbert R, Wijlaars L, et al. Evaluating the real-world implementation of the family nurse partnership in England: protocol for a data linkage study. *BMJ Open* 2020;10:e038530.
- 37 Cannings-John R, Lugg-Widger F, Lau M, et al. Evaluation of family nurse partnership: methods and process of evaluation - Appendix 1: logic model. 2020. Available: https://www.gov.scot/publications/ evaluation-family-nurse-partnership-scotland-methods-paperprocess-success-linkages/pages/13/ [Accessed 5 Oct 2022].
- 38 Austin PC. An introduction to propensity score methods for reducing the effects of confounding in observational studies. *Multivariate Behav Res* 2011;46:399–424.
- 39 Li F, Zaslavsky AM, Landrum MB. Propensity score weighting with Multilevel data. *Stat Med* 2013;32:3373–87.
- 40 Blake HA, Leyrat C, Mansfield KE, et al. Propensity scores using Missingness pattern information: a practical guide. Stat Med 2020;39:1641–57.
- 41 Austin PC. Balance diagnostics for comparing the distribution of baseline covariates between treatment groups in propensity-score matched samples. *Stat Med* 2009;28:3083–107.
- 42 Harron K. It did mean a lot": what public engagement with teenage mothers taught us about our research. UCL Public Engagement Blog 2019; 2022. Available: https://blogs.ucl.ac.uk/public-engagement/ 2019/05/07/engaging-with-teenage-mothers/ [Accessed 5 Jan 2023].
- 43 Conde-Agudelo A, Rosas-Bermudez A, Castaño F, et al. Effects of birth spacing on maternal, perinatal, infant, and child health: a systematic review of causal mechanisms. Stud Fam Plann 2012;43:93–114.
- 44 Conde-Agudelo A, Rosas-Bermúdez A, Kafury-Goeta AC. Birth spacing and risk of adverse perinatal outcomes: a meta-analysis. JAMA 2006;295:1809–23.
- 45 Cavallaro F, Cannings-John R, Lugg-Widger F, et al. n.d. Lessons learned from using linked administrative data to evaluate the family nurse partnership in England and Scotland. *IJPDS*;8.
- 46 King G, Nielsen R. Why propensity scores should not be used for matching. *Polit Anal* 2019;27:435–54.
- 47 Olds D, Henderson CR, Kitzman H, et al. Effects of Prenatal and infancy nurse home visitation on surveillance of child Maltreatment. *Pediatrics* 1995;95:365–72.
- 48 Olds D. Improving the report of the building blocks 2-6 study. BMJ Open 2022;12.
- 49 Robling M. The Building Blocks Trial. Evaluating the Family Nurse Partnership Programme in England: A Randomised Controlled Trial, . 2015Available: https://www.cardiff.ac.uk/\_\_data/assets/pdf\_file/ 0009/504729/Building-Blocks-Full-Study-Report.pdf [Accessed 15 Jan 2019].
- 50 Owens R. Digging down and scaling up: a psychosocial exploration of the Family Nurse Partnership. University of Sussex, 2020.
- 51 Mikton C, Butchart A. Child Maltreatment prevention: a systematic review of reviews. Bull World Health Organ 2009;87:353–61.
- 52 Vlahovicova K, Melendez-Torres GJ, Leijten P, et al. Parenting programs for the prevention of child physical abuse recurrence: A systematic review and meta-analysis. *Clin Child Fam Psychol Rev* 2017;20:351–65.
- 53 Chen M, Chan KL. Effects of parenting programs on child Maltreatment prevention: A meta-analysis. *Trauma Violence Abuse* 2016;17:88–104.
- 54 Moniz MH, Low LK, Stout MJ. Intensive nurse home visiting program and adverse birth outcomes. JAMA 2022;328:23–4.
- 55 McConnell MA, Rokicki S, Ayers S, *et al.* Effect of an intensive nurse home visiting program on adverse birth outcomes in a Medicaid-eligible population: A randomized clinical trial. *JAMA* 2022;328:27–37.
- 56 Wilkinson E. Health visitor shortages are risking child health and piling pressure on other services. *BMJ* 2022;378:2189.
- 57 Goodman WB, Dodge KA, Bai Y, et al. Randomized controlled trial of family connects: effects on child emergency medical care from birth to 24 months. *Dev Psychopathol* 2019;31:1863–72.
- 58 Department for Education, National Statistics. Early years foundation stage profile results in England, 2018, . 2019Available: https:// assets.publishing.service.gov.uk/government/uploads/system/ uploads/attachment\_data/file/748814/EYFSP\_2018\_Main\_Text.pdf [Accessed 5 Oct 2022].
- 59 Herbert A, Gilbert R, González-Izquierdo A, et al. Violence, self-harm and drug or alcohol misuse in adolescents admitted to hospitals in England for injury: a retrospective cohort study. *BMJ Open* 2015;5:e006079.